Instructions

TWINT configurator app

11.12.2020, Zurich





Conter

- 1. General information
- 2. Instructions
 - 1. Downloading the TWINT configurator app
 - 1. iOS
 - 2. Android
 - 2. Selecting the TWINT testing app environment
 - 3. Selecting the TWINT testing app version and build
 - 4. Onboarding the TWINT testing app
 - 5. Topping up credit
 - 6. Updating the TWINT configurator app



General information

- Via the TWINT configurator app it is possible to download all TWINT testing apps.
 - Environments:
 - Test
 - Demo
 - Major
 - Int
 - Pat
 - Ref
- Based on the feature flag (if activated), the version is permanently shown on the screens in red in the relevant testing app. This means that you always know which version you have installed.



Downloading the TWINT configurator ap

Download:

Please scan the relevant QR code with your camera phone and download the app.

iOS:

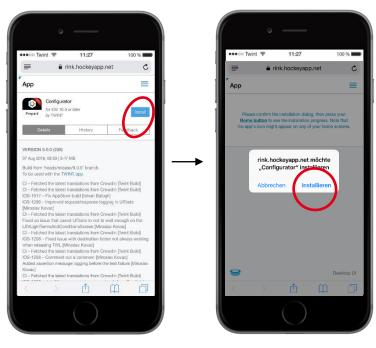


Android:





Downloading the TWINT configurator ap



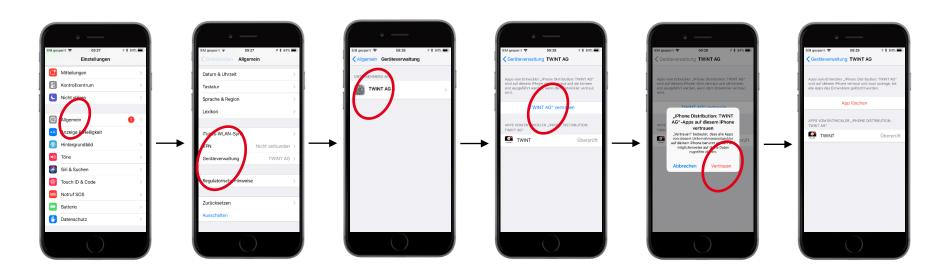
After you scan the QR code, the HockeyApp website will open. Click on:

'Install'

Click on: 'Install'



iOS: downloading the TWINT configurator ap



Go the settings. Click on:

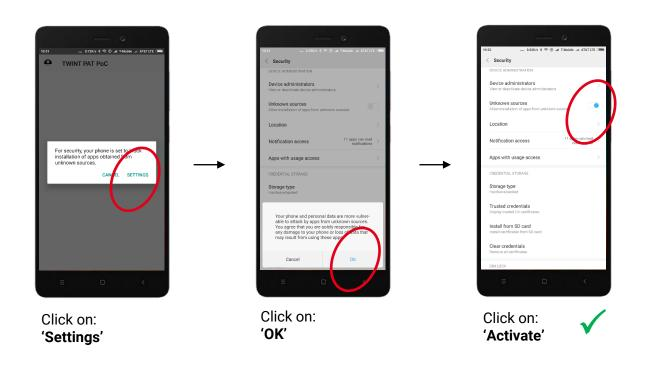
'General'

Click on: **'Device** management' Click on: **'TWINT AG'** Click on: **'Trust TWINT** AG'

Click on: 'Trust'

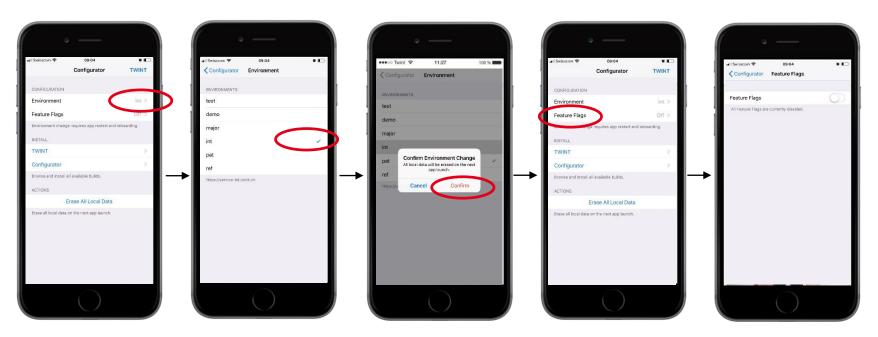


Android: downloading the TWINT configurator ap





Selecting the TWINT testing app environment



Open the TWINT configurator app. To select the environment (e.g. Int), click on: 'Environment'

Selection of environment (e.g. Int)

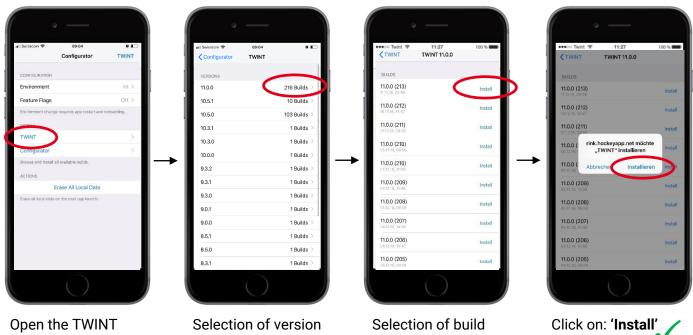
Click on: E.g. 'Pat' Optional: Switch environment under 'Environment'. If necessary. Click on: 'Confirm' Optional: Open feature flags. Click on: 'Feature flags'

Permanent note as to which testing app is installed. Optional:
Feature flags
Activate (if desired)

TWINT AG - 8



Selecting the TWINT testing app version and build



configurator app. To now select the TWINT testing app version, click on: **TWINT**

(latest always at top)

Click on: '18.5 builds'

(version edition latest always at top)

Click on: 'Install'



Onboarding the TWINT testing app



Open the relevant TWINT testing app.

During the first installation: click on 'Onboarding'

For further installations of the TWINT testing app: click on 'Log in'

Perform onboarding steps.



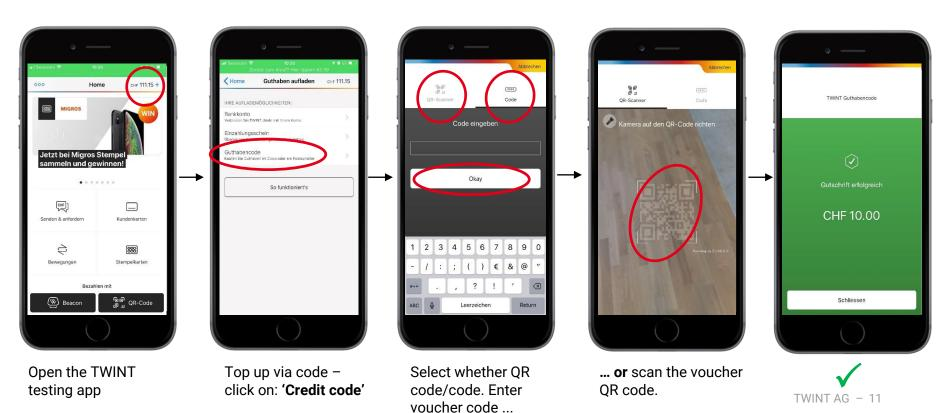
For step 3/8, something can be photographed as identification.



Topping up credit

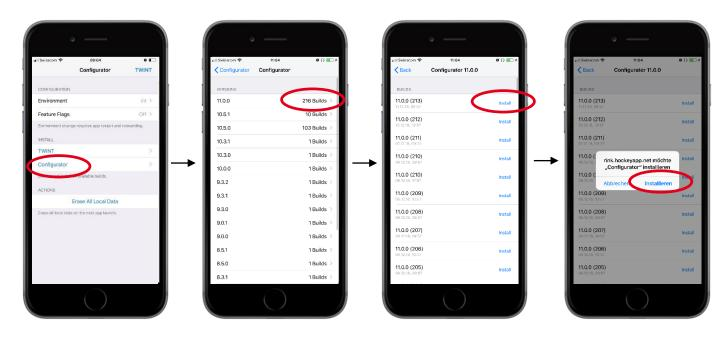
Topping up credit:

Please enter or scan your personal credit code.





Updating the TWINT configurator app



Check regularly whether the latest version of the TWINT configurator app is installed. Click on: 'Configurator' The latest version of the configurator is at the top.

Click on: 'Build' to see which is the latest build.

The latest edition of the build version is at the top.

Click on: 'Install' in order to install the latest TWINT configurator app build. Updating the configurator. (update regularly)



Thank you!

TWINT AG Stauffacherstrasse 31 CH-8004 Zurich

www.twint.ch

